

Inspired By Challenge

# Valve accessories



Valve accessories

Locking device

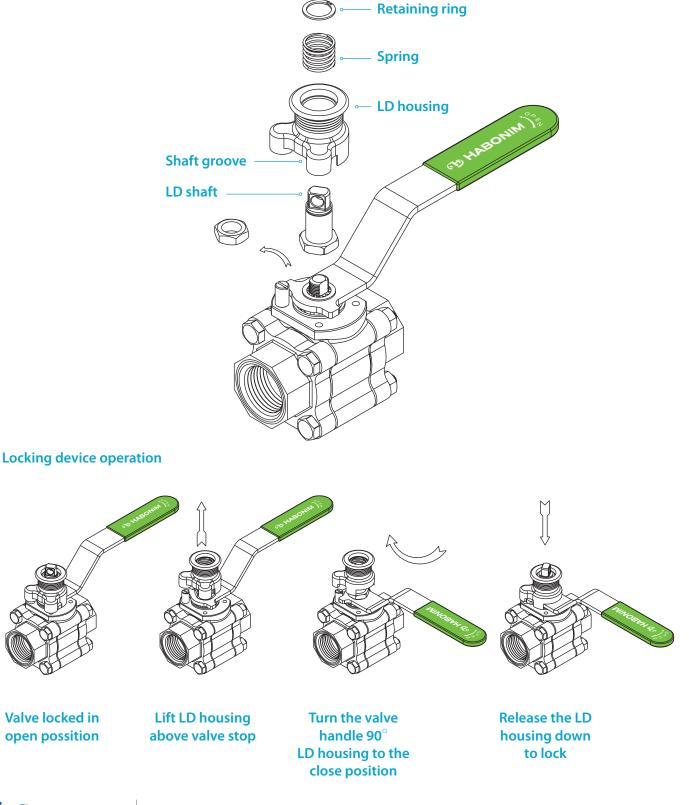
Fugitive Emission (FE)

Spring Return Handle (SRH)

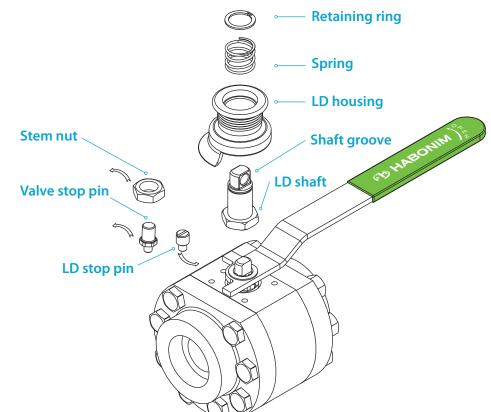
#### **Locking device**

Compare to standard sliding plate locking devices which are commonly used in the market, this unique spring loaded design maintain the valve in the close or open position at any installation orientation of the valve in the pipework. The Habonim LD allows the use of maximum 6 mm pad lock.

#### Locking device assembly for valves with ISO 5211 top mounting pad

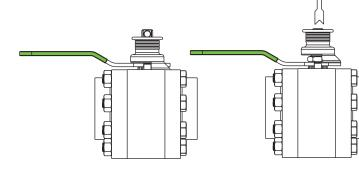


Locking device



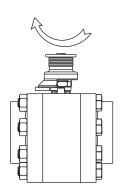
#### Locking device assembly for valves without ISO 5211 top mounting pad

#### Locking device operation

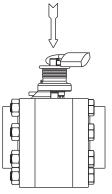


Valve locked in open possition

Lift LD housing above valve stop



Turn the valve handle  $90^{\circ}$  LD housing to the close position



Release the LD housing down to lock

Valve accessories

Locking device

Fugitive Emission (FE)

Spring Return Handle (SRH)

#### **Fugitive emission solutions**

#### Background

Industry is making major contributions towards improving our global environment by reducing hazardous emissions, reducing product losses and addressing environmental concerns. Since the advent of the "Clean Air Act Amendment" of 1990 (CAAA), introduced by the U.S. Environmental Protection Agency (EPA), industrial plants have revised their specifications regarding fugitive emissions.


#### **The Challenge**

Eliminating product emissions is one of the most serious challenges for process industry and consequently can be most costly to control. As part of its Health & Safety initiative campaign Habonim has introduced additional Security to the valve stem design for critical applications.

#### **Design features**

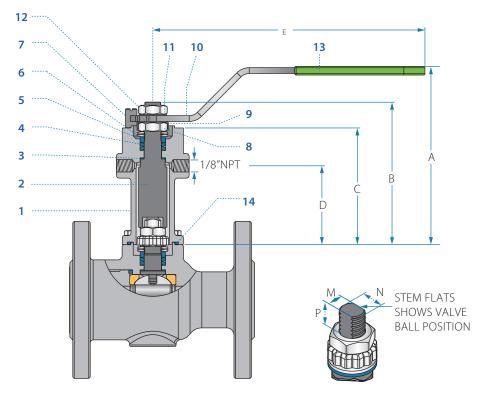
- Modular design uses a double defence sealing concept. The first defence line is based on the valve stem seal arrangement, while the second line is integral with the F.E. bonnet.
- A machined lip on the bonnet bottom plane will ensure a safe fit over the valve ISO pad. A static seal will provide security to the atmosphere.
- The bonnet design allows a sensing device to be fitted between the two sealing arrangements, In case of first defence line failure an alert can be immediately identified.
- Any media is contained within the F.E. bonnet until valve maintenance can be safely held.
- Double blowout proof stems.
- Linear alignment between valve stem, extension and actuator to reduce side load.
- Rigid construction.
- Precision stem and packing bore finish.
- Fire-safe valve stem packing and valve connection to bonnet (upon request)
- Stainless steel cast CF8M housing material as standard.
- Exotic materials Alloy-20, Hasteloy-C22, Monel and more (upon request).
- Various solutions are offered by Habonim when sizing F.E. bonnets to customer applications: HC (high cycle), N (Control valves), KG (fire-safe and thermal applications), and the HermetiX<sup>™</sup> Habonim patented stem packing.





Fugitive Emission (FE)

# Size ½"-2½" | DN15-DN65



# **Components & materials**

Item	Description	Material specification	Qty.	Item	Description	Material specification	Qty.
1	Body	ASTM A351 CF8M	1	8	Stem nut	ASTM A194 316	1
2	Stem	ASTM A479 316/316L	1	9	Locking clip	A167 304	1
3	Stem thrust seal	Virgin PEEK	1	10	Handle	ASTM A240 430	1
4	Stem seal	TFM	1	11	Serrated washer	A240 410	1
5	Follower	B783 316L	1	12	Handle nut	ASTM A194 316	1
6	Disc spring	17-7PH	2	13	Handle sleeve	PVC	1
7	Stop pin	ASTM A582 303	1	14	Bonnet seal	PTFE / GRAPHITE	1

# **Dimensions**

Valve size		FE Size	А	В	с	D	S	М	N	Р		F
DN15 & DN20	mm	05	114.00	89.10	80.00	55.25	150.00	5.50	3⁄8" UNF	7.20	(F03)	36.00
1/2 <b>" &amp;</b> 3/4 <b>"</b>	inch	03	4.48	3.50	3.15	2.17	5.90	0.21	-78 UNF	0.28		1.42
DN25 & DN32	mm	10	122.00	97.40	80.00	54.00	187.00	7.54	7⁄16" UNF	7.20	(F04)	42.00
1" & 1¼″	inch	10	4.83	3.83	3.15	2.12	7.36	0.29		0.28		1.65
DN40 & DN50	mm	15	154.00	129.40	100.00	77.00	236.00	8.71	%16" UNF	80.00	(F05)	50.00
1½" & 2″	inch	L I S	6.03	5.09	3.93	3.03	9.29	0.34	716 UNF	0.31		1.97
DN65	mm	25	144.00	118.10	100.00	76.50	236.00	8.71	%16" UNF	13.50	(F07)	70.00
<b>2</b> <sup>1</sup> /2″	inch	23	5.66	4.65	3.93	3.01	9.29	0.34		0.53		2.76

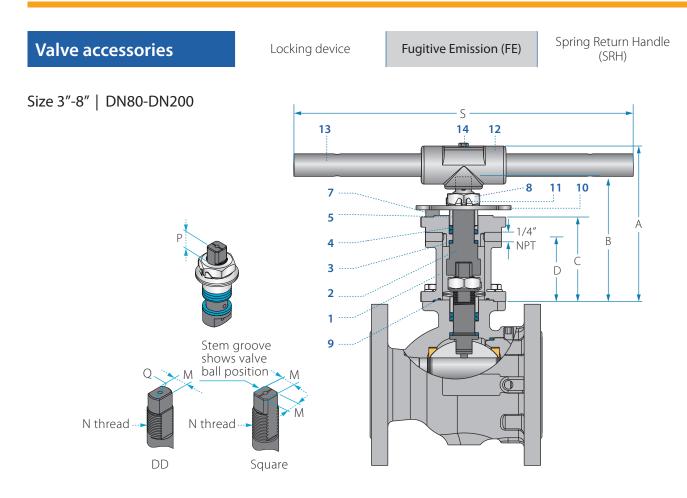
# F.E. Stem operating torque

Reduced port Valve size		FE Size	HC / He	rmetiX™	Al pa	cking		alves (N) / acking (KG)
			N*m	lbf*inch	N*m	lbf*inch	N*m	lbf*inch
DN15 & DN20	1/2 <b>" &amp;</b> 3/4"	05	2.00	17.70	3.00	26.50	4.00	35.40
DN25 & DN32	1" & 1¼"	10	5.00	44.20	7.00	62.00	9.00	79.60
DN40 & DN50	<b>1</b> <sup>1</sup> / <sub>2</sub> " & 2"	15	7.00	62.00	11.00	97.30	13.00	115.00
DN65	21/2"	25	7.00	62.00	11.00	97.30	13.00	115.00

Note: When sizing an actuator add the above figures to the valve operating torque



# Accessories



# **Components & materials**

Item	Description	Material specification	Qty.
1	Body	CF8M	1
2	Stem	316/316L	1
3	Stem thrust seal	Virgin PEEK	1
4	Stem seal	TFM	1
5	Follower	B783 316L	1
6	Disc spring	17-7PH	2
7	Stop pin	ASTM A582 303	1
8	Stem nut	ASTM A194 316	1

Item	Description	Material specification	Qty.
9	Bonnet seal	PTFE / GRAPHITE	1
10	Stop plate	ASTM A240 430	1
11	Tab lock washer	ASTM A240 304	1
12	Wrench head	ASTM A47 MALEABLE IRON	1
13	Wrench handle	304	1
14	Wrench handle bolt	ISO 4014 A2-70	1

# **FE dimensions**

Valve size		FE Size	A	В	с	D	S	м	M-DD	QB	Ν	Р		F
DN80 & DN100	mm	30	87.00	196.00	150.00	76.50	401.00	18.90	15.90	22.70	1" -14	16.70	(F10)	102.00
3" & 4"	inch	50	7.36	7.74	5.90	3.01	15.79	0.74	0.63	0.89	UNS-2A	0.66		4.02
DN150 & DN200	mm	60	273.00	219.00	150.00	100.00	401.00	18.90	15.90	35.20	1" -14	16.70	(F12)	125.00
6" & 8"	inch	60	10.74	8.62	5.90	3.93	15.79	0.74	0.63	1.36	UNS-2A	0.66		4.92

#### F.E. Stem operating torque

Reduced port Valve size	FE	HC / Hei	rmetiX™	Al pa	cking	Control va Graphite pa	alves (N) / acking (KG)
	Size	N*m	lbf*inch	N*m	lbf*inch	N*m	lbf*inch
DN80 & DN100 3" & 4"	30	13.00	115.00	18.00	159.30	25.00	221.20
DN150 & DN200 6" & 8"	60	32.00	283.00	43.00	380.50	60.00	531.00

Note: When sizing an actuator add the above figures to the valve operating torque

#### Fugitive Emission (FE)

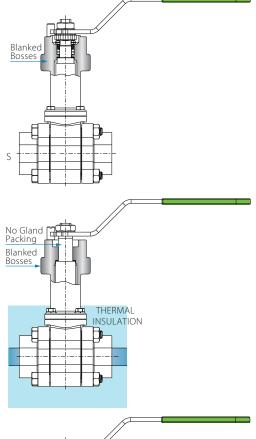
# **Additional options**

#### Media Containment Unit (MCU)

Suitable for critical applications when:

- Valve stem maintenance needs to be programmed
- A combination of high temperature and high cycle conditions
- Valve is in low temperature applications (down to -70  $^\circ\text{C}$  / -57  $^\circ\text{F})$

#### Caution!: MCU is not to be used with toxic media



# Extended Bonnet (EXT)When valve and pipe lines need to be insulated

- When valve operation must be elevated from extreme temperature areas
- When direct mounting of actuator to a valve is not suitable

# **Pressure Box Sealing**

A special F.E. bonnet was designed for a fire safe, high cycle operation within a highly aggressive and explosive application. The chamber between the two seals was pressurized with inert gas, which elimates the presence of oxygen inside the FE bonnet and the risk of explosive conditions.

Constant pressure of inert gas, 1 bar above the line pressure, eliminated any possible stem leak of the aggressive media. A pressure gauge connected to one of the FE tapped holes detect any pressure loss which correlates to the valve stem packing condition.

Caution!: Pressure within the bonnet must not exceed 50 bar!

# Ordering code system

#### Fugitive Emission Bonnet (FE)

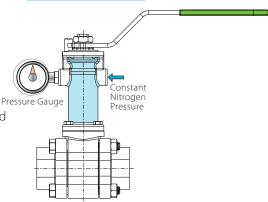
- 870763XX9 HermetiX<sup>™</sup> Habonim patented stem packing
- 870763XX9-AC Virgin PTFE Chevron packing
- 870763XX9-N Control application
- 870763XX9-HC High cycle
- 870763XX9-KG Thermal flow
- 870763XX9-AI TFM thrust, Impregnated graphite packing

#### Media Containment Unit (MCU)

- 870764XX9
- (Suffix adder as per the above 763 F.E. bonnet)

#### **Extended Bonnet (EXT)**

• 870769XX9 (No suffix required)



Reduced por Valve size	FE size (XX)	
DN15 & DN20	05	
1/2 <b>″ &amp;</b> 3/4″	inch	03
DN25 & DN32	mm	10
1" & 1¼"	inch	10
DN40 & DN50	mm	15
<b>1</b> ½" <b>&amp; 2</b> ″	inch	IS
DN65	mm	25
<b>2</b> <sup>1</sup> /2″	inch	25
DN80 & DN100	mm	20
3" & 4"	inch	30
DN150 & DN200	mm	20
6" & 8"	inch	30

Valve accessories

Locking device

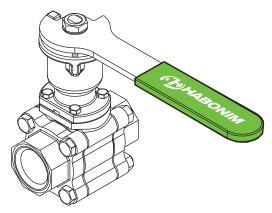
Fugitive Emission (FE)

Spring Return Handle (SRH)


Spring Return Handle 'SRH'

#### **Technical Summary**

Size range	½"- 1¼" (DN15 - DN32) Standard port, ½"- 1" (DN15-DN25) Full Bore
Features	Provides dependable automatic closing or opening of manual valves
Services	Water, gas, steam, chemicals, solvents
Applications	Sampling, by-pass, steam letdown, draining, pressure relief
Stroke End Output Torque	e 11 Nm (97 in-lb)
Materials	Stainless Steel
Connection	Direct mount on top of Habonim valve ISO 5211 pad
Safety Features	Tamper proof spring loaded unit for direct assembly to valve
Other Features	Fail to close, fail to open, optional locking device, compact size,leak detection & drain holes, rugged construction



**Fail Close Assembly** 



**Fail Open Assembly** 





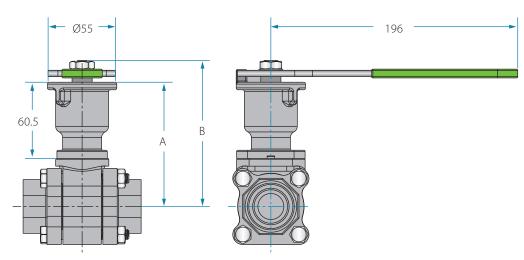
## Spring Return Handle (SRH)

# **Valve dimensions**

#### **Three Piece Valve Assembly**

**In-Line Assembly:** The SRH can be fitted on valves in line without shutting down the system or removing the valve from the line.

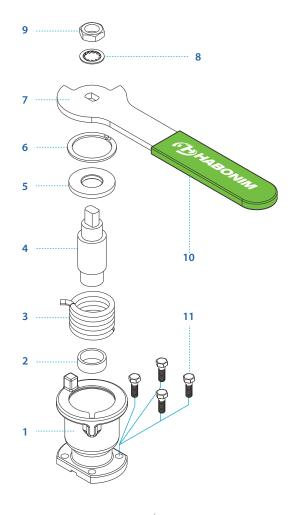
**CAUTION!** While operating the spring loaded device, hold lever firmly and release gently. Slamming the unit might cause human injuries or handle deformation.



Valı siz		A	В
DN15	mm	89.50	106.80
1/2″	inch	3.52	4.20
DN20	mm	91.90	109.20
3/4″	inch	3.62	4.30
DN25	mm	98.70	116.00
1"	inch	3.89	4.57
DN32	mm	103.20	120.50
11⁄4″	inch	4.06	4.74

# **Components & materials**

Item	Description	Material specification	Qty.
1	Body housing	Stainless St. ASTM A351 CF8M	1
2	Bottom bearing	PTFE	1
3	Spring	Spring Steel ASTM A401	1
4	Stem	Stainless Steel 17-4 PH	1
5	Top bearing	BRASS ASTM B121	1
6	Locking clip	A167 304	1
7	Handle	Stainless Steel AISI 430	1
8	Serrated washer	A240 410	1
9	Handle nut	Stainless Steel 316 ASTM A194	1
10	Handle sleeve	PVC	1
11	Housing screws	Stainless Steel A2-70 ISO 4014	4





#### www.habonim.com

Habonim ISRAEL

Tel: +972-4-6914911 Fax: +972-4-6914935 sales\_international@habonim.com

#### Habonim USA

Toll Free Phone: 1-866-261-8400 Toll Free Fax: 1-866-243-9959 sales\_usa@habonim.com



www.habonim.com

Habonim EUROPE Tel: +34 640 384 759 sales\_eu@habonim.com

#### Habonim CHINA Tel: + 86 21 64453190 \*146 sales\_china@habonim.com

Habonim UK Tel: +44-1633-484554 Fax: +44-1633-482252 sales\_uk@habonim.com

Habonim AUSTRALIA Tel: +61 3 9556 5428

sales\_au@habonimau.com